Series DF Dual Function Controls

- Solid State Reliability
- Spade Terminals for Easy Wiring
- Compact Size
- Manual Reset (optional)
- Meets CSD1 Requirements Power Outage Feature (optional)
 - U.L. "Limit Control"
- U.L. "Motor Control"
 AC Current Minimizes Electrolysis
- Optional Test Feature
- Time Out Option
- Optional Dirty Electrode Detection

Dual function Series DF models are designed to control two independent level functions, one single-level control operation and one differential-level operation.

Optional Power Outage feature resets after nuisance outages. Optional Reset Button is used when device has been deactivated due to low water condition. Reset is activated only after water has returned to normal level. This control is ideal in applications on boilers, food service equipment, and chemical delivery systems.

Specifications

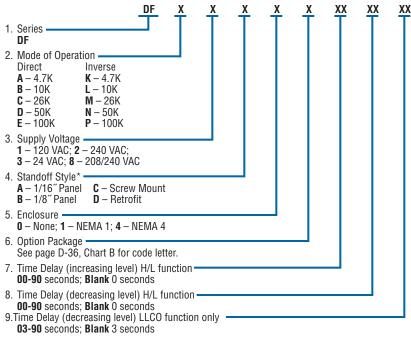
1					
Contact Design	1 N.O. & 1 N.C. (1 form C) extra function				
Contact Rating (120, 240 VAC)	10 amp Resistive 1/3 hp				
Mode of Operation	H/L Direct/Inverse, LLCO – factory set				
Sensitivity	0-26K ohm, factory set				
Primary Voltage	120 VAC, 240 VAC ¹ , 24 VAC (+10%/-15%)				
	208/240: 187 V min. to 255 V max. VAC 50/60 Hz				
Secondary Voltage	12 VAC				
Temperature	-40°F to +150°F (-40°C to +65°C)				
Approvals	U.L. 508 File # E44426, U.L. 353 File # MP1430				
Terminal Style	Spade connection				
Options	Time Delays, Manual Reset, Power Outage, Retrofit Plate,				
	Test Feature, Dirty Electrode Detection;				
	See page E-11 for descriptions				

Notes:

1. 240 VAC and 208/240 VAC units do not carry U.L. Limit Control recognition.

How to Order

Use the **Bold** characters from the chart below to construct a product code.

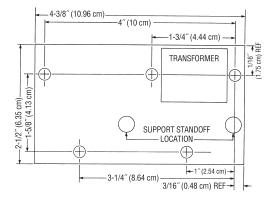




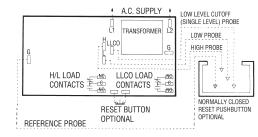
Applications

- Dual Function
- Single-Level Service
- Differential Service
- Feedwater Control / Low-Water Cutoff
- High Level / Low Level
- Pump Down / High Level

Dimensions



Wiring



Note: For single level service, use "H" and "G" connections.

Socket Details and Option Availability are located on web site.

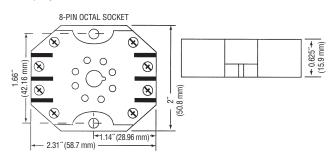


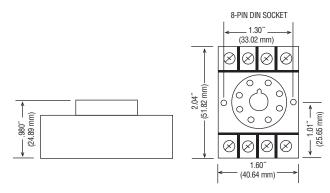
Sockets and Standoffs - 16, 26 and DF Series Only

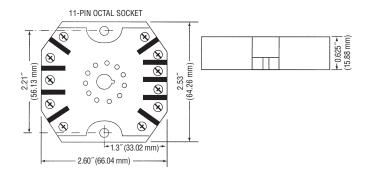


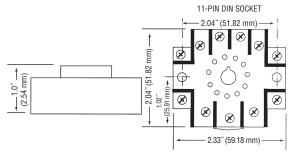
Sockets

Warrick provides four different types of sockets for use with plug-in control modules.



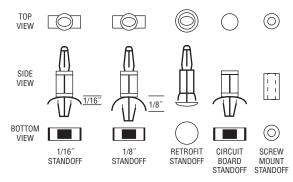






Standoffs

Warrick provides four different types of standoffs designed to connect circuit boards to panels.



WARRICK CONDUCTIVITY SENSORS



Optional Character Reference - 16, 26 and DF Series Only

Manual Reset

Available on Series 26, 26M and DF controls

(Normally closed pushbutton across reset terminals. Pushbutton ordered separately): Manual reset only applies to the function associated with terminal LLCO. When the liquid rises to the electrode on terminal LLCO, the control will remain de-energized (load contacts in original state) until the pushbutton is depressed. The control will then energize, (LED will be lit) changing the state of the contacts. The control remains energized until the liquid level recedes below electrode on terminal LLCO. The control then de-energizes, (LED will go off) returning load contacts to their original state. Unless otherwise specified, there is a three second time delay on decreasing level. Liquid must be below probe on terminal LLCO for full three seconds before control de-energizes.

Manual Reset with Power Outage Feature Available on Series 26, 26M, and DF controls

Reset (Normally closed pushbutton across reset terminals. Pushbutton ordered separately) Control will ignore power loss to control. With liquid in contact with electrode on terminal LLCO, a power outage will cause the control to de-energize, but will automatically energize upon return of power. However, loss of liquid will cause control to de-energize and remain so until liquid again rises to electrode and pushbutton is depressed.

Time Delays Associated with Terminals H and L Available on Series 16, 16M, and DF controls

With time delay on increasing level, the liquid must be in contact with the high electrode for the full duration of the time delay before control will operate. With delay on decreasing level, the liquid must be below the low electrode for the full duration of the time delay before control will operate. In single level service, terminals 3 and 4 must be jumpered together to achieve time delays on both increasing and decreasing levels or just decreasing level.

Time Delays Associated with Terminal LLCO

Available on Šeries 26, 26M, and DF controls

3 Second time delay on decreasing level is standard. Delay up to 90 seconds, can be specified and would act in the same manner as listed above.

Time Out Option

Available on Series 16, 16M, and DF controls

The latching circuit for the high and low electrode has an optional timer. In some applications the High or Low electrode may become short circuited or disconnected. Such an occurrence may potentially over fill in fill applications, or cause the pump to run dry in pump down applications. The time option is custom programmed up to 3 minutes. When a fault condition occurs, the FILL LED will have a blink sequence of .5 seconds on 2 seconds off. See Chart A for time delay options.

Test Feature

Available on Series 26, 26M, and DF controls

Allows LLCO circuit to be tested. Holding down the reset button for 3 seconds will allow the LLCO circuit to trip which simulates the loss of water, without the need of draining the water level in the boiler. The control will return to normal operation once the reset button is pressed a second time. (Test feature option only available with the manual reset function.)

Chart A – Time Out Option

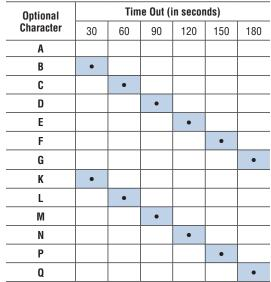


Chart B – Optional Character Information

Option Components						
Reset Function	Normally Closed Pushbutton*	Power Outage	Retrofit Plate	Test Feature	Control Series	Optional Character
•					DF "LLCO"	D
	•				26, 26M, 26NM	C
		•			26, 26M, 26NM	E
			•		16, 16D, 26, DF	R
•	•				DF "LLCO"	S
•		•			DF "LLCO"	K
•			•		DF	W
•				•	26, 26M, 26NM, DF"LLCO"	В
	•	•			26, 26M, 26NM	F
		•	•		26	N
•	•	•			DF "LLCO"	G
•	•		•		DF	Т
•	•			•	26, 26M, 26NM, DF"LLCO"	Y
•		•	•		DF	L
•		•		•	26, 26M, 26NM, DF"LLCO"	Z
	•	•	•		26	Р
•	•	•	•		DF	J
•	•	•		•	26, 26M, 26NM, DF"LLCO"	A
No options						

* N.C. pushbutton when purchased in conjunction with open control must be remotely mounted by customer